

UNDERSTANDING THIS MARKET SNAPSHOT

Use the information in this report to identify trends and movements affecting electricity in the MWNE market to make informed energy decisions. Here are a few quick tips:

- **Power prices** are determined from forward Heat Rate and natural gas strips for a specific timeframe. *Power Price = Heat Rate x Natural Gas Price.* Power prices can change based on electricity supply and demand, which is driven by factors such as weather, the economy, available generation and grid conditions.
- **Natural Gas** prices are a key driver of power prices because natural gas fuels the power plants that are brought online primarily to satisfy peak demand.

Heat Rates are the common measure of power plant efficiency and are derived from power and natural gas prices: *Heat Rate = Power Price ÷ Natural Gas Price*. Heat rates are typically higher when gas prices are lower. Heat rates are impacted by weather, regulatory changes, consumer demand and power plant retirements.



DAY-AHEAD LMP MONTHLY AVERAGES (\$/MWH)

										MLA									MISO
Date	AECO	AEPOHIO	APS	BGE	COMED	DAY	DEOK	DPL	DUQ	FEOHIO	JCPL	METED	PECO	PENELEC	PENNPOWER	PPL	PSEG	UGI	AMEREN
8/1/2024	\$30.84	\$31.15	\$33.95	\$52.35	\$26.33	\$32.03	\$30.70	\$43.02	\$31.94	\$31.37	\$29.58	\$28.78	\$31.06	\$33.22	\$31.10	\$29.61	\$29.54	\$24.21	\$28.13
7/1/2024	\$37.40	\$36.32	\$41.30	\$65.94	\$31.34	\$35.61	\$34.52	\$54.24	\$37.73	\$37.29	\$34.84	\$34.01	\$39.86	\$36.61	\$36.60	\$35.98	\$34.92	\$30.31	\$33.36
6/1/2024	\$26.32	\$30.26	\$30.57	\$38.09	\$24.99	\$31.10	\$30.01	\$31.98	\$30.62	\$30.15	\$25.98	\$25.96	\$26.05	\$29.51	\$27.50	\$24.36	\$26.06	\$23.55	\$29.77
5/1/2024	\$21.92	\$31.76	\$30.32	\$40.66	\$24.65	\$32.58	\$32.22	\$21.88	\$31.41	\$31.42	\$22.49	\$24.74	\$21.20	\$29.08	\$26.24	\$22.02	\$22.52	\$21.42	\$27.21
4/1/2024	\$22.68	\$27.03	\$27.91	\$30.69	\$17.66	\$27.76	\$26.90	\$21.88	\$26.65	\$27.16	\$23.30	\$26.39	\$22.13	\$27.11	\$26.59	\$24.42	\$23.26	\$24.38	\$23.15
3/1/2024	\$18.49	\$23.47	\$22.65	\$24.84	\$16.46	\$24.27	\$22.58	\$18.49	\$21.45	\$22.80	\$18.92	\$20.74	\$17.84	\$24.48	\$20.95	\$18.13	\$19.17	\$16.79	\$20.94
2/1/2024	\$20.55	\$23.77	\$24.30	\$26.94	\$20.99	\$24.57	\$23.80	\$21.14	\$23.44	\$24.12	\$21.19	\$22.75	\$19.71	\$24.47	\$23.54	\$20.76	\$21.55	\$17.31	\$23.41
1/1/2024	\$43.63	\$42.99	\$45.85	\$52.41	\$40.75	\$46.08	\$44.75	\$45.71	\$41.93	\$43.86	\$43.80	\$47.83	\$42.39	\$48.67	\$42.59	\$42.81	\$44.86	\$36.83	\$44.87
12/1/2023	\$21.90	\$26.98	\$29.09	\$34.01	\$24.01	\$28.00	\$27.14	\$30.61	\$27.88	\$27.22	\$22.94	\$25.28	\$20.48	\$30.29	\$27.94	\$23.46	\$23.12	\$21.08	\$26.36
11/1/2023	\$27.23	\$31.55	\$35.88	\$40.97	\$24.61	\$32.71	\$31.77	\$28.56	\$35.74	\$30.48	\$28.49	\$32.12	\$25.85	\$38.44	\$30.77	\$30.38	\$28.38	\$28.75	\$30.10
10/1/2023	\$22.13	\$35.74	\$38.25	\$44.83	\$30.29	\$36.05	\$35.48	\$19.00	\$37.15	\$36.29	\$24.13	\$32.14	\$20.20	\$33.10	\$36.32	\$27.97	\$23.97	\$24.96	\$31.90
9/1/2023	\$19.90	\$29.54	\$30.71	\$40.44	\$27.56	\$30.62	\$30.19	\$25.91	\$28.70	\$29.17	\$20.51	\$21.62	\$19.23	\$27.43	\$27.90	\$19.28	\$20.84	\$17.72	\$30.66
8/1/2023	\$19.72	\$30.03	\$29.53	\$38.97	\$29.72	\$31.36	\$31.02	\$26.71	\$28.27	\$28.84	\$20.06	\$20.42	\$19.27	\$25.85	\$27.64	\$19.25	\$20.18	\$18.38	\$33.67
7/1/2023	\$31.47	\$36.37	\$36.98	\$44.59	\$35.27	\$37.64	\$37.11	\$45.90	\$35.86	\$36.61	\$31.23	\$31.14	\$30.84	\$36.09	\$35.37	\$29.54	\$31.30	\$27.69	\$36.05
6/1/2023	\$18.78	\$27.42	\$27.47	\$33.27	\$25.79	\$28.93	\$28.95	\$18.27	\$26.08	\$26.61	\$19.75	\$22.20	\$17.86	\$24.77	\$25.64	\$20.48	\$19.75	\$18.70	\$29.21
5/1/2023	\$18.40	\$30.85	\$30.45	\$35.89	\$23.58	\$32.89	\$32.63	\$16.34	\$29.67	\$29.19	\$20.12	\$24.85	\$16.83	\$26.49	\$29.10	\$22.55	\$20.00	\$20.47	\$28.77
4/1/2023	\$23.91	\$30.57	\$30.71	\$35.23	\$18.67	\$31.57	\$31.09	\$24.03	\$30.33	\$30.55	\$24.35	\$25.43	\$23.63	\$28.25	\$30.05	\$23.89	\$24.38	\$24.04	\$25.17
3/1/2023	\$24.65	\$29.10	\$29.02	\$32.25	\$22.88	\$30.33	\$30.06	\$24.47	\$28.30	\$29.11	\$25.24	\$26.71	\$23.70	\$27.59	\$28.07	\$25.71	\$25.25	\$24.64	\$27.21
2/1/2023	\$28.79	\$28.60	\$30.31	\$35.45	\$24.74	\$29.55	\$28.61	\$32.15	\$27.61	\$28.41	\$28.90	\$30.38	\$27.92	\$30.95	\$26.94	\$28.90	\$30.22	\$27.46	\$27.64
1/1/2023	\$31.16	\$37.39	\$38.26	\$41.75	\$32.64	\$38.20	\$37.11	\$31.17	\$36.51	\$37.26	\$31.72	\$36.68	\$29.61	\$37.10	\$35.90	\$32.60	\$32.30	\$31.12	\$35.02
12/1/2022	\$87.61	\$83.47	\$86.71	\$100.68	\$63.14	\$86.52	\$84.30	\$94.69	\$81.41	\$84.18	\$88.18	\$93.82	\$85.79	\$84.48	\$80.15	\$89.08	\$88.61	\$80.91	\$63.63
11/1/2022	\$43.35	\$53.96	\$54.65	\$61.44	\$45.03	\$55.80	\$54.89	\$46.77	\$52.88	\$52.88	\$44.14	\$52.46	\$41.24	\$51.73	\$52.00	\$48.22	\$44.16	\$42.77	\$47.94
10/1/2022	\$45.70	\$60.78	\$59.82	\$67.68	\$48.61	\$62.12	\$61.17	\$52.73	\$58.79	\$59.53	\$47.74	\$55.53	\$43.65	\$55.58	\$58.26	\$51.77	\$47.59	\$46.47	\$51.80
9/1/2022	\$63.01	\$79.54	\$79.58	\$94.73	\$71.99	\$82.74	\$81.18	\$62.28	\$76.43	\$77.70	\$64.37	\$76.53	\$61.05	\$75.06	\$75.91	\$70.28	\$64.78	\$63.40	\$77.88
		1																	

	MLA																	MISO	
Delta From	AECO	AEPOHIO	APS	BGE	COMED	DAY	DEOK	DPL	DUQ	FEOHIO	JCPL	METED	PECO	PENELEC	PENNPOWER	PPL	PSEG	UGI	AMEREN
2-Weeks Ago	(\$11.29)	(\$6.73)	(\$9.11)	(\$22.07)	(\$7.04)	(\$5.73)	(\$6.02)	(\$24.02)	(\$7.54)	(\$8.26)	(\$8.98)	(\$5.51)	(\$12.56)	(\$10.19)	(\$7.00)	(\$8.01)	(\$8.91)	(\$2.80)	(\$6.45)
1-Month Ago	(\$6.56)	(\$5.17)	(\$7.35)	(\$13.58)	(\$5.01)	(\$3.58)	(\$3.83)	(\$11.21)	(\$5.79)	(\$5.92)	(\$5.26)	(\$5.23)	(\$8.80)	(\$3.39)	(\$5.50)	(\$6.37)	(\$5.38)	(\$6.10)	(\$5.23)
3-Months Ago	\$8.92	(\$0.61)	\$3.63	\$11.70	\$1.68	(\$0.55)	(\$1.53)	\$21.14	\$0.54	(\$0.05)	\$7.09	\$4.04	\$9.86	\$4.14	\$4.86	\$7.59	\$7.02	\$2.79	\$0.92
6-Months Ago	\$10.29	\$7.38	\$9.64	\$25.42	\$5.34	\$7.46	\$6.90	\$21.89	\$8.51	\$7.26	\$8.39	\$6.03	\$11.35	\$8.75	\$7.56	\$8.85	\$7.99	\$6.90	\$4.72
1-Year Ago	\$11.12	\$1.12	\$4.42	\$13.39	(\$3.39)	\$0.67	(\$0.32)	\$16.32	\$3.67	\$2.53	\$9.52	\$8.36	\$11.79	\$7.37	\$3.46	\$10.36	\$9.37	\$5.83	(\$5.54)



REAL-TIME LMP MONTHLY AVERAGES (\$/MWH)

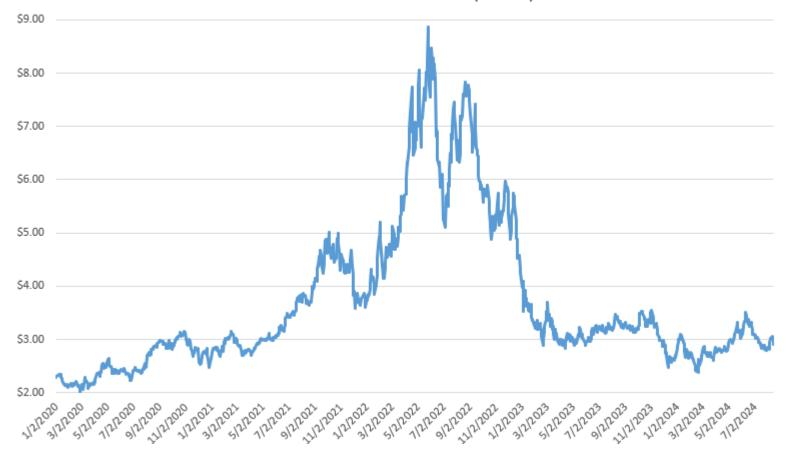
										PJM									MISO
Date	AECO	AEPOHIO	APS	BGE	COMED	DAY	DEOK	DPL	DUQ	FEOHIO	JCPL	METED	PECO	PENELEC	PENNPOWER	PPL	PSEG	UGI	AMEREN
8/1/2024	\$32.86	\$32.96	\$33.80	\$57.80	\$28.64	\$35.66	\$33.07	\$44.73	\$32.62	\$32.96	\$31.42	\$31.72	\$33.69	\$33.38	\$32.25	\$31.59	\$31.79	\$27.37	\$27.33
7/1/2024	\$39.66	\$38.06	\$43.13	\$68.85	\$32.17	\$36.25	\$34.79	\$53.99	\$40.64	\$40.22	\$36.77	\$36.69	\$41.91	\$39.16	\$40.03	\$37.83	\$37.10	\$31.73	\$33.00
6/1/2024	\$26.61	\$31.66	\$31.18	\$38.81	\$26.04	\$31.76	\$30.45	\$30.76	\$29.49	\$30.32	\$26.26	\$25.41	\$26.58	\$29.91	\$27.94	\$24.08	\$26.55	\$24.18	\$28.70
5/1/2024	\$23.56	\$35.66	\$32.60	\$41.77	\$26.99	\$34.92	\$34.56	\$22.87	\$40.21	\$36.92	\$24.33	\$25.05	\$22.74	\$31.90	\$26.05	\$23.79	\$24.41	\$23.55	\$29.29
4/1/2024	\$24.56	\$27.69	\$28.63	\$31.37	\$16.92	\$28.58	\$27.97	\$23.89	\$27.51	\$27.52	\$24.56	\$26.84	\$24.55	\$27.29	\$27.32	\$25.54	\$24.63	\$25.94	\$24.86
3/1/2024	\$20.59	\$24.58	\$23.54	\$25.06	\$17.41	\$25.30	\$23.76	\$20.36	\$22.56	\$24.14	\$20.99	\$21.86	\$20.08	\$25.23	\$21.97	\$19.71	\$21.39	\$18.67	\$21.74
2/1/2024	\$19.65	\$25.51	\$25.72	\$29.21	\$22.13	\$26.20	\$25.40	\$18.58	\$24.86	\$25.86	\$20.78	\$22.83	\$18.48	\$25.63	\$24.82	\$20.38	\$21.30	\$17.24	\$25.54
1/1/2024	\$38.61	\$36.82	\$40.41	\$46.49	\$34.35	\$40.45	\$38.77	\$39.38	\$35.97	\$37.17	\$38.48	\$40.43	\$37.50	\$41.76	\$36.50	\$36.95	\$41.62	\$33.92	\$36.25
12/1/2023	\$22.37	\$27.13	\$28.73	\$33.09	\$23.69	\$28.06	\$27.13	\$28.22	\$26.98	\$27.31	\$23.55	\$25.17	\$21.10	\$30.24	\$28.62	\$23.69	\$23.68	\$22.09	\$24.51
11/1/2023	\$27.33	\$30.09	\$34.47	\$38.93	\$23.61	\$31.40	\$30.52	\$31.14	\$35.01	\$29.11	\$28.40	\$31.33	\$26.11	\$37.77	\$32.31	\$29.94	\$28.29	\$28.89	\$28.56
10/1/2023	\$20.66	\$34.31	\$37.56	\$45.73	\$28.91	\$34.37	\$33.93	\$16.46	\$36.40	\$35.37	\$22.88	\$31.24	\$18.67	\$32.69	\$35.95	\$27.52	\$22.70	\$24.18	\$33.46
9/1/2023	\$21.30	\$29.41	\$30.73	\$40.34	\$26.46	\$30.21	\$29.94	\$23.54	\$29.56	\$30.05	\$22.26	\$21.97	\$20.54	\$30.09	\$29.00	\$19.72	\$22.83	\$18.64	\$31.32
8/1/2023	\$19.48	\$30.34	\$30.28	\$40.85	\$30.04	\$32.04	\$31.45	\$28.59	\$28.30	\$28.73	\$19.97	\$20.82	\$19.16	\$25.88	\$27.62	\$19.43	\$20.30	\$18.25	\$32.66
7/1/2023	\$29.44	\$34.00	\$34.40	\$41.27	\$33.21	\$34.84	\$34.06	\$47.79	\$33.44	\$34.34	\$29.33	\$29.02	\$28.87	\$34.86	\$32.96	\$27.44	\$29.78	\$25.37	\$33.31
6/1/2023	\$19.56	\$26.89	\$26.81	\$30.93	\$25.82	\$28.19	\$27.83	\$18.50	\$25.97	\$26.69	\$20.44	\$22.39	\$18.79	\$25.57	\$25.56	\$20.83	\$20.66	\$19.12	\$27.94
5/1/2023	\$17.24	\$29.86	\$29.84	\$35.78	\$21.73	\$32.69	\$32.60	\$14.22	\$28.87	\$28.52	\$19.18	\$26.14	\$15.53	\$26.02	\$28.40	\$22.85	\$19.05	\$20.17	\$27.36
4/1/2023	\$22.96	\$28.99	\$28.55	\$31.90	\$17.24	\$29.89	\$29.68	\$22.76	\$28.80	\$29.01	\$23.43	\$24.03	\$22.79	\$26.80	\$28.61	\$23.28	\$23.48	\$23.41	\$25.98
3/1/2023	\$24.07	\$28.60	\$28.13	\$30.60	\$23.70	\$30.08	\$29.80	\$23.10	\$27.72	\$28.45	\$24.57	\$25.73	\$23.07	\$27.10	\$27.47	\$24.81	\$24.57	\$24.30	\$26.34
2/1/2023	\$23.34	\$25.41	\$25.89	\$28.00	\$22.52	\$26.11	\$25.14	\$29.39	\$24.76	\$25.10	\$23.66	\$24.31	\$22.82	\$25.07	\$24.70	\$23.66	\$24.17	\$23.27	\$25.87
1/1/2023	\$31.83	\$35.93	\$36.91	\$38.48	\$32.48	\$36.78	\$35.84	\$31.27	\$35.37	\$35.53	\$32.02	\$36.38	\$30.62	\$35.45	\$35.09	\$32.30	\$32.26	\$31.74	\$34.29
12/1/2022	\$114.60	\$117.82	\$124.51	\$138.28	\$88.64	\$123.39	\$120.73	\$123.65	\$116.60	\$117.40	\$118.85	\$126.50	\$111.78	\$115.14	\$115.79	\$121.08	\$118.29	\$114.81	\$77.76
11/1/2022	\$42.10	\$50.61	\$50.92	\$56.61	\$43.68	\$52.40	\$51.71	\$42.75	\$50.24	\$50.20	\$42.53	\$48.53	\$39.72	\$48.71	\$49.57	\$45.33	\$42.45	\$42.53	\$44.62
10/1/2022	\$45.66	\$57.47	\$56.14	\$62.36	\$48.08	\$58.59	\$57.93	\$51.82	\$55.35	\$54.68	\$47.30	\$53.94	\$43.88	\$52.66	\$54.81	\$50.89	\$47.14	\$46.19	\$52.69
9/1/2022	\$58.12	\$74.83	\$75.32	\$91.24	\$69.31	\$77.60	\$76.09	\$55.39	\$72.22	\$72.91	\$59.72	\$69.79	\$55.75	\$69.56	\$71.28	\$64.45	\$59.88	\$59.77	\$75.04

	PJM															MISO			
Delta From	AECO	AEPOHIO	APS	BGE	COMED	DAY	DEOK	DPL	DUQ	FEOHIO	JCPL	METED	PECO	PENELEC	PENNPOWER	PPL	PSEG	UGI	AMEREN
2-Weeks Ago	(\$16.94)	(\$8.99)	(\$10.47)	(\$76.38)	(\$4.47)	(\$6.34)	(\$7.26)	(\$48.76)	(\$10.14)	(\$10.83)	(\$10.97)	(\$6.16)	(\$23.25)	(\$10.61)	(\$9.64)	(\$9.52)	(\$11.86)	(\$5.55)	(\$2.92)
1-Month Ago	(\$6.80)	(\$5.11)	(\$9.33)	(\$11.05)	(\$3.52)	(\$0.59)	(\$1.72)	(\$9.26)	(\$8.02)	(\$7.26)	(\$5.35)	(\$4.97)	(\$8.21)	(\$5.78)	(\$7.77)	(\$6.24)	(\$5.30)	(\$4.36)	(\$5.68)
3-Months Ago	\$9.30	(\$2.71)	\$1.19	\$16.03	\$1.65	\$0.74	(\$1.48)	\$21.86	(\$7.60)	(\$3.96)	\$7.09	\$6.68	\$10.95	\$1.47	\$6.20	\$7.80	\$7.38	\$3.82	(\$1.96)
6-Months Ago	\$13.21	\$7.45	\$8.08	\$28.59	\$6.51	\$9.46	\$7.67	\$26.14	\$7.75	\$7.10	\$10.64	\$8.90	\$15.21	\$7.75	\$7.43	\$11.20	\$10.49	\$10.13	\$1.79
1-Year Ago	\$13.38	\$2.62	\$3.52	\$16.96	(\$1.40)	\$3.62	\$1.62	\$16.14	\$4.32	\$4.23	\$11.46	\$10.90	\$14.53	\$7.50	\$4.63	\$12.16	\$11.50	\$9.12	(\$5.33)
I																1			I I



NYMEX NATURAL GAS 12 MONTH PRICES

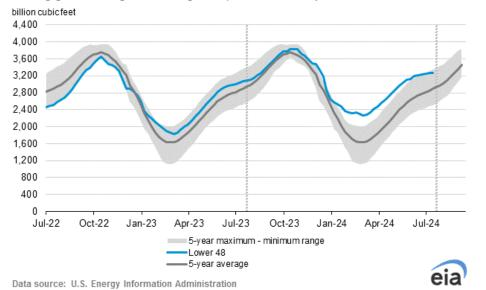
- The NYMEX Natural Gas 12-month strip finished the August 16th trading day at \$2.92/MMBtu.
- The 2024 average for the 12-month strip has been \$2.90/MMBtu.



NYMEX 12 Month Strip - Daily Settles



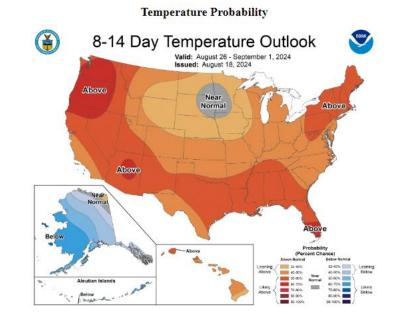
EIA NATURAL GAS STORAGE



Working gas in underground storage compared with the 5-year maximum and minimum



- Stocks were 6.8% higher than last year at this time and 13% above the five-year average
- Draw of 6 Bcf from storage for the week (below analyst's expectations (no change to a small injection was expected)





This communication from Dynegy Energy Services, dba Dynegy is intended solely for informational or illustrative purposes only. Dynegy is not responsible for typographic errors or other inaccuracies in the content and makes no representations to the contrary. We believe the information contained herein to be accurate and reliable and buyer or customer understands it has the duty or obligation to validate such information and undertake whatever risk there may be upon its reliance. Therefore, all information and materials are provided "AS IS" without any warranty of any kind.

										_
DYNEG	V									
© 2024 Dynegy, Inc.										